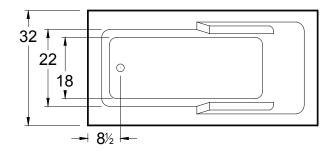
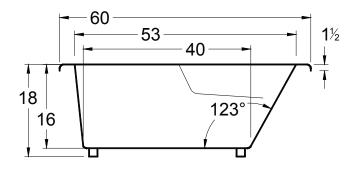
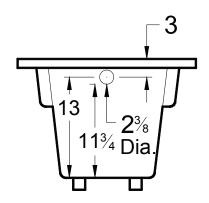
## AMERICH. MADISON® 6032 ADA









## DIMENSIONS

 $\begin{array}{l} 60'' x \ 32'' x \ 18'' \ (1524 \ x \ 813 \ x \ 457 \ mm) \\ \mbox{Whirlpool Operating Gallons} = \ 38 \ \ (Liters = 144) \\ \mbox{Gallon to Overflow} = \ 55 \ \ (Liters = 208) \end{array}$ 

## MATERIAL

Acrylic

## TUB FLOOR

Textured

## UNDERMOUNT: Yes

- Advise Americh when ordering to ensure there are no issues with deck mounted controls.
- Always take dimensions directly from the unit.

## APPROVALS & COMPLIANCE



Americh products meet or exceed the following standards:

- Underwriters Laboratories (UL)
- Underwriters Laboratories Canada (cUL)
- Canadian Standards Association (CSA)
- ANSI Z124.1 ANSI A112-19.7
- ANSI A112.19.8

Contact Americh for additional approvals.

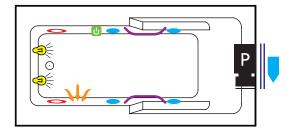
#### STANDARD EQUIPMENT

Adjustable Feet

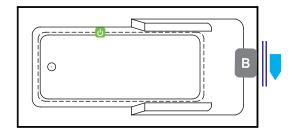
## AMERICH. MADISON<sup>®</sup> 6032 ADA

## **BATHING SYSTEMS**

**Builder Series** 



Platinum Series



Airbath System II

## **OPTIONAL ACCESSORIES**

- ANEX (Americh Nanobubble Experience)
- Apron
  - Flat Panel
  - Removable Panel
  - Urban Storage Tray Available
- Chromatherapy
- Grab Bars: 9" 14" 16"
- High Density Insulation
- iBath Sound System
- Inline Heater (whirlpool only)
- Jets: Additional or Rotary
- Ozone System (whirlpool and/or Airbath only)
- Pillows: 12" Angle
- Remote Control Upgrade (select series only)
- Serenity Soak (tub only)
- Thermal Comfort System
- (TCS cannot be used with VSM)
- Trim Kit Upgrade
- Vibro Sonic Massage
- (VSM cannot be used with TCS)
- Waste & Overflows Upgrades
  - Cable Drive Waste & Overflow
  - PVC Waste & Overflow

## (\*) STANDARD ON PLATINUM SERIES

# 

 Any tub with whirlpool, Airbath<sup>®</sup> or ANEX system requires an access panel.

1) Install according to Owner's Manual and local codes.

- 3) Hot water supply should be 65-75% of tub capacity or greater.
- 4) Cut Dimensions: 2" Smaller than Size of tub. It is recommended to wait for unit to arrive before cutting.
- 5) Always consult your local plumber for recommendations as installations will vary.
- 6) The combination of multiple systems and options may require components to stick out and/or be remotely installed in the field.
- 7) All specifications are subject to change without notice.
  Certain options or altering the pump/blower location may cause the pump/blower to extend beyond the tub decking.
  - Factory installed aprons may increase the overall height of the tub when ordered with certain accessories (ie. Linear Drain).
- Center Drain tubs with Linear Drain option may not use 9" Grab Bar option. Only the 14" or 16" Grab Bar option is available on these units.

## ELECTRICAL REQUIREMENTS

Airbath System V

INSTALLATION TIPS

Americh recommends one 20 amp ground fault circuit interrupter (GFCI) for each power supply provided with the bathtub. LEGEND

Pumr

Blower

Jet

Rotary Jet

Suction

Light

ტ

**ON/OFF** Control

Grab Bar

Access Panel (Minimum 16" X 20")

Label